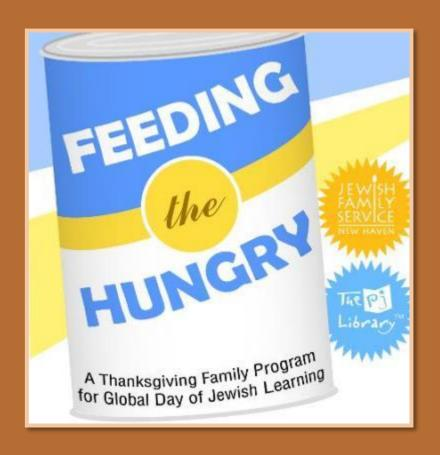
# Feeding the Hungry: PJ Programming at Local Food Bank



New Haven
Saskia Swenson Moss
And
Vivian Newman

## Goals of New Haven Feeding the Hungry Program

Learn about
Jewish value of
feeding the
hungry

Experience joys of performing a mitzvah and pleasure of receiving food from the Pantry

Make new friends

Enhance awareness and appreciation for PJ Library Create new family rituals for helping those in need

Increase awareness of Jewish Family Services

Feel part of larger Jewish community

#### **Collaborative Partners**

**Jewish Federation** 

Women's Division

Day of

#### PJ Library

Shabbat Friends-a

Global Learning

> Jewish family Services

> > Food Pantry

**New Haven** JCC

Rosh Chodesh Girls Group

Teen Group

**Cub Scouts** 

Yeladim-Early Learning Center

New Haven

Jewish High

School

Ezra Academy

#### **Results of Collaboration**



- Families were introduced to an important Community Resource
- Community Unification-Community worked together on a common goal



- Project's Results were magnified
  - Quality of PJ Program was enhanced through the participation of talented volunteers

## Hints for Successful Collaboration



- Establish Face to Face Contact (e-mail is not enough)
- Assign each collaborating group a specific responsibility
- Have groups work towards
   a common goal (i.e.
   increasing food donations to the
   Food Pantry)

### **Preliminary Plans**


#### Opening Activities (at JFS):

- Sorting Food Donations
- Making Thanksgiving Cards
- Learning about JFS and Jewish Value of Feeding the Hungry
- Story
- Follow-up Activities
- Decorating "Lend a Hand" Bags
- Packing Food Bags
- Walking to Food Pantry
- Activities at Food Pantry
- Resorting food
- Snack
- Learning about the work of the Food Pantry





#### **Pre-Program Steps**



- 1. Flyer, Publicity
- 2. Setting up FoodCollectionStations
- 3. DesigningThanksgivingCards
- 4. BakingCookies,Making Cards







# Questions to Consider When Planning Activities for Multi- Ages



- How will children of various ages participate in this activity?
- How can we set up the activity so that it will be accessible to all?
- What will different aged children learn from this activity?
- How will we explain this activity to children of varying ages?





## Opening Activities-Age Adaptations

#### 1. Sorting

- Younger Children will enjoy physically moving food items
- Older Children will enjoy categorizing items

#### 2. Card Making

- Younger Children-May enjoy scribbling on pre-printed designs, working with interesting materials; may be most successful working on floor or low tables
- Older Children-will enjoy using open ended designs and unique materials to create individual masterpieces, some will prefer coloring pre-printed designs; may prefer working at tables





## The Story: Bone Button Borscht







### **Challenges of the Story**

- Long, detailed text
- TenuousConnection toValue
- Small Illustrations

"They wouldn't hurt," laughed the beggar.

So the people ran off and returned with their arms full of vegetables.

The beggar sliced them all. He diced. He chopped. He shredded. Then he dumped them into the bubbling pot. And he stirred that borscht round and round.

"Do you know
what we have here?"
asked the beggar. "We
have a beautiful borscht, that's
what we have. A very tasty borscht.
Now some people say a little bit of
cabbage really brings out the flavor.
But I say keep it simple. Who needs
cabbage for borscht?"

At the back of the synagogue a woman waved her arms. "Mr. Beggar! You want cabbage? I've got cabbage, Mr. Beggar!" Before he could reply the woman was gone. She returned with a sackful of cabbages and handed it to the beggar.

He looked at the cabbages. He looked at the people. Then he shrugged his shoulders and began to chop. He chopped until every last cabbage had been

added to the borscht.

The people watched the steam rise from the pot.

They listened to the bubbling borscht. They smelled the rich sweet and

sour aroma as it filled the synagogue. Bellies rumbled, Mouths watered.

And everyone pressed in closer when the beggar finally ladled some borscht into a cup. It was deep red and thick with vegetables.

He blew on it. He blessed it. Then he dipped in his spoon and he tasted it. SLURP! SLURP! SLURP! "So, Mr. Beggar? How does it taste?"

#### Advantages to Dramatization

- Story becomes more interesting, accessible
- Story can be shortened
- Invites active participation







## Introduction to Play/Story-Discovering How Sharing Can Reduce Hunger

- **Introduction**-In a few minutes we're going to share a story with you called <u>Bone</u>

  <u>Button Borscht</u>... This book tells the story of some people who at first are not very nice... In our story, the poor man, the beggar, is going to teach everyone in the town how to share.
- Today instead of reading the story to you we're going to put on a play. But, we're going to need some help with our play. At one point in our play, we're going to ask you for food. Everyone should have a bag in front of them. In that bag are some vegetables that the beggar in our story is going to use to make soup. Does everyone have some vegetables in their bag. Check it out. Uh, oh, some people have food and some don't. What can we do? How can we make it so that everyone has food?



## Introducing the Story

You guys are not like the people in our story. You're very kind. You know how to share. Now that everyone has vegetables, thanks to your sharing and generosity, we're ready to begin. Let's see how the poor man in our story teaches all of the people in the mean, selfish town that sharing is the perfect way to make sure that no one is ever hungry



## Jewish Values Sound byte



Does anyone know the word for Hungry in Hebrew? (Reev). If there are a lot of people who are hungry—we say re-evim. Does anyone know the word for food in Hebrew? (ochal)

According to Judaism, we have an obligation to feed and take care of the poor and the hungry. How many people brought food with them today? Who is the food for? Today, we're all participating in the mitzvah of feeding the hungry. In Hebrew the mitzvah is called-ha'achlat re"evim (or maachil re'evim)

### Sources for Feeding the Hungry

- לֹא תְכַלֶּה פְּאַת ,קְצִיר אַרְצְכֶם-וּבְקֵצְרְכֶם אֶת **ט** לֹא תְלַקֵּט ,וְלֶקֶט קְצִירְרָ ;שָׂדְרָ לִקְצֹר
- And when ye reap the harvest of your land, thou shalt not wholly reap the corner of thy field, neither shalt thou gather the gleaning of thy harvest Leviticus 19:9
- וּפֶּרֶט כַּרְמְךָּ לֹא ,וְכַרְמְךָּ לֹא תְעוֹלֵל י אַנִי יְהוָה ,לֶעָנִי וְלַגֵּר תַּעֲזֹב אֹתָם :תְְלַקֵּט אֱלֹהֵיכֶם
- And thou shalt not glean thy vineyard, neither shalt thou gather the fallen fruit of thy vineyard; thou shalt leave them for the poor and for the stranger: I am the LORD your God. Leviticus 19:10
- Also Deuteronomy 24:19-22; 26:12-13



## More Sound byte Materials-Connecting the Value to Everyday Life



- According to the Torah, Farmers are not allowed to pick all of the grapes from their vines, nor can they pick the wheat that grows in the corners of their field, nor can they pick up any fruit which falls to the ground. Farmers need to leave this food for the poor. Long ago, if there were people who had no food in their house and had no money to buy food, they could go to the farmers' fields and gather up all the food that the farmers left for them.
- Today, even though most of us are not farmers, we can still give food to the hungry. We can take the food that we have and share it with those who are in need. That's what you did this morning. You brought food to share with those who need it.

#### **Post Reading Discussion**

#### **Book Based Questions:**

- Why at first, did the people not want to share with the beggar?
- Why did the people eventually share their food? What happened when they shared-Did they end up having less food or more food?
- Was it really the buttons that made the soup?
- Why did the beggar say that he needed buttons to make the soup?
- What lessons can we learn from this story?





## Follow Up Activity #1-Making Food Donation Bags



\*Connecting the Value to Everyday Life

#### Intro to activity

Today we have a special bag for you to decorate that we hope you'll bring with you each time you go shopping. We hope that whenever you go shopping you'll choose a few items to put inside this bag to give to those who are in need. \* What kind of food might be good to put in your bag? What kind of food might someone who is hungry really need? Once you've chosen your food and paid for it at the store, how will you get it to those who need it?

### Additional Follow Up Activities-Packing Food into Bags and Walking to Food Pantry

#### Rationale for these Activities:

- Enables children to be more fully involved in the mitzvah
- Reduces sitting/quiet time
- Allows time for socialization
- Encourages families to visit
   Pantry on their own at a later
   point in time





# Helping Families Explore the Food Pantry



#### What You Can Collect ...



The JFS Pantry always welcomes food donations. With the colder months just around the corner, the pantry is in need of:

Canned Soups; Canned Pasta; Oatmeal or Hot Cereal; Meal kits; Microwave (shelf stable) dinners such as Hormel or Chi Chi's; Hot Cocoa; Coffee; Tea.

#### How You Can Help!

The JFS Food Pantry is volunteer-driven. Volunteers work the reception desk, stock the pantry shelves, help clients check-out, help carry bags to client cars, help purchase food at the CT Food bank, transport food, pick up large donations and weigh all donations. The Pantry is open every Tuesday and two Fridays a month from 8:30 a.m. until noon. The Pantry staff welcomes students during their school break to work in the pantry. Prior notice is requested so we can adjust the volunteer schedules and make sure we do not have too many volunteers on any given day. Donations can be dropped off on Tuesday mornings or arranged by calling Sandy Hagan at 203-389-5599, ext. 121.




# Other PJ Library Feeding the Hungry Programs





Calgary-Packed Bagel Lunches; Explored "Inn from the Cold"







Metro West-NJ-donated birthday cake mixes and frosting; made birthday cards